

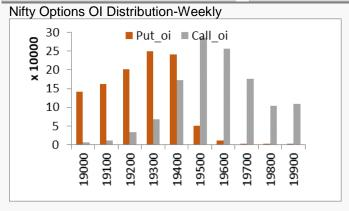
Daily Derivative Report

09TH Nov 2023

Nifty Futures	View
Nifty Active Futures	19491.00
Nifty Active Futures OI	1,09,99,600
Change in OI	-37100
Premium / Discount	47.00
Inference	Short Covering

Volatility						
India VIX Index	11.04					
Nifty ATM Call IV	6.22					
Nifty ATM Put IV	12.07					
PCR Index Options	0.98					
PCR F&O Total	0.91					

BankNifty Futures Vi	OW
•	
BankNifty Active Futures	43836.00
BankNifty Active Futures OI	27,06,165
Change in OI	286785
Premium / Discount	178.00
Inference	Short Build up



HIGHLIGHTS:

Nifty futures yesterday closed at 19491 on a positive note with 0.34% Decrease in the open interest indicating Short Covering.

Nifty Futures yesterday closed at a premium of 47 points compared to it's previous day premium of <u>70</u> points.

BankNifty yesterday closed at 43836 on a positive note with 11.85% Increase in open interest indicating Short Build Up.

BankNifty Futures yesterday closed at a premium of 178 points compared to its previous day premium of 189 points.

In Yesterday Trading Session FII's

Sold Index Futures to the tune of 308 CR, Sold Index Option worth 32069 CR

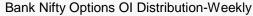
Sold Stock Futures to the tune of 998 CR

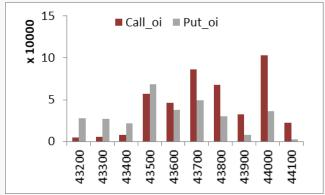
Net Sellers in the derivative segment to the tune of 33481 crores.

While in Cash Segment

FII Sold 84.55 CR & DII Bought 524.47 CR

India VIX index is at 11.04 v/s 11.19 ATM CE IV 6.22 & PE IV 12.07





Yesterday Index options PCR is at 0.98 as compared to 1.07

Nifty Put options OI distribution shows that 19300 has highest OI concentration followed by 19400 & 19200 which may act as support for current expiry.

Nifty Call strike 19500 followed by 19600 witnessed significant OI concentration and may act as resistance for current expiry.

BankNifty Put options OI distribution shows that 43500 has highest OI concentration followed 43700 which may act as support for current expiry.

BankNifty Call strike 44000 followed by 43700 witnessed significant OI concentration and may act as resistance for current expiry.

SECURITIES IN BAN PERIOD: DELTACORP, GNFC

Stock Futures - Long Build

Symbol	Fut Price	% Chg	Open Interest	% Chg
BATAINDIA	1542.30	0.89%	2404125.00	20.83%
LUPIN	1216.65	1.69%	9072900.00	11.80%
HINDPETRO	300.85	7.70%	59356800.00	9.50%
GRANULES	360.15	1.02%	10134000.00	8.97%

Stock Futures - Short Build Up

Symbol	Fut Price	% Chg	Open Interest	% Chg
DELTACORP	140.70	-2.33%	18582400.00	18.48%
BOSCHLTD	19536.35	-0.97%	154500.00	18.35%
TATACHEM	951.05	-0.62%	10734900.00	8.89%
POWERGRID	204.05	-1.28%	49086000.00	4.51%



Nifty 50 Open Interest (OI) Dashboard

HIGHES	ST OPEN INTER	REST IN NIFT	Γ <u>Υ 50 – STC</u>	CKS CE & P	<u>E</u>
NIFTY 50	CE STRIKE	CE OI	СМР	PE Strike	PE OI
ADANIENT	2300	1353300	2271.8	1900	569100
ADANIPORTS	850	1174400	822.6	800	1405600
APOLLOHOSP	5200	158625	5140.5	5100	110125
ASIANPAINT	3100	553200	3101.75	2800	298600
AXISBANK	1000	2877500	1024	1000	1724375
BAJAJ-AUTO	5500	176375	5409.7	5000	124000
BAJAJFINSV	1600	826500	1578.75	1500	373500
BAJFINANCE	7500	662375	7475.15	7500	375750
BHARTIARTL	930	5768400	939.75	850	2046300
BPCL	365	3261600	385	360	1967400
BRITANNIA	4600	343800	4683.1	4500	203200
CIPLA	1240	564200	1243.6	1200	445250
COALINDIA	320	7440300	317.8	290	4323900
DIVISLAB	3600	315800	3508.65	3300	361800
DRREDDY	5500	235125	5481.3	5400	84000
EICHERMOT	3600	177975	3563.15	3400	174825
GRASIM	2000	424650	1937.9	1900	211850
HCLTECH	1290	1563800	1273.9	1200	505400
HDFCBANK	1500	8237900	1494.75	1400	3212550
HDFCLIFE	650	898700	621.95	600	529100
HEROMOTOCO	3200	589200	3148	3100	233400
HINDALCO	500	2863000	489.1	450	1005200
HINDUNILVR	2500	757800	2526.2	2500	430800
ICICIBANK	950	4670400	939.8	940	2123800
INDUSINDBK	1500	2107500	1491.4	1400	1155500

HIGHEST OPEN INTEREST IN NIFTY 50 - STOCKS CE & PE							
NIFTY 50	CE STRIKE	CE OI	CMP	PE Strike	PE OI		
INFY	1400	2806800	1394.2	1400	941600		
ITC	450	6185600	437.85	430	2753600		
JSWSTEEL	800	815400	758.15	750	633150		
KOTAKBANK	1800	1510800	1751.9	1700	833200		
LT	3000	1117800	3003.05	2900	536700		
LTIM	5300	138150	5240.85	5000	69900		
M&M	1500	934500	1489.65	1500	590100		
MARUTI	11000	806100	10365.7	10000	182500		
NESTLEIND	25000	38080	24363.65	24000	30480		
NTPC	235	24012000	237.5	235	6255000		
ONGC	190	20755350	194.85	190	6190800		
POWERGRID	210	6645600	204.05	200	3816000		
RELIANCE	2400	4453500	2341.15	2300	1309500		
SBILIFE	1360	1111500	1348.45	1300	204750		
SBIN	600	11380500	581.75	550	3868500		
SUNPHARMA	1150	3685500	1179	1100	1558900		
TATACONSUM	950	1160100	920.65	900	820800		
TATAMOTORS	700	9785475	645.75	650	3793350		
TATASTEEL	120	21329000	119.65	115	12798500		
TCS	3400	1273300	3394.6	3400	733775		
TECHM	1200	833400	1144	1100	519600		
TITAN	3400	570375	3322.25	3100	389250		
ULTRACEMCO	9000	86400	8714.35	8500	64100		
UPL	600	2457000	557.2	500	1605500		
WIPRO	400	5719500	384.3	380	1560000		

Participant wise Change in Open Interest for Today.

FII	TODAY	PREV DAY	NET	Net 1 Day Ago	DII	TODAY	PREV DAY	NET	Net 1 Day Ago
INDEX FUT	-5061	989	-130854	-125793	INDEX FUT	-351	126	16574	16925
INDEX CALL	75240	-42	-20896	-96136	INDEX CALL	0	0	0	0
INDEX PUT	149930	1764	157293	7363	INDEX PUT	0	0	76002	76002
STK FUT	-12186	11150	-91584	-79398	STK FUT	1876	-6946	-1790013	-1791889
CLIENTS	TODAY	PREV DAY	NET	Net 1 Day Ago	PRO	TODAY	PREV DAY	NET	Net 1 Day Ago
CLIENTS INDEX FUT	TODAY -4508	PREV DAY -6453	NET 88709	Net 1 Day Ago 93217	PRO INDEX FUT	TODAY 9920	PREV DAY 5338	NET 25571	Net 1 Day Ago 15651
	_				_				
INDEX FUT	-4508	-6453	88709	93217	INDEX FUT	9920	5338	25571	15651

Inference:

Sold 5,061 Lots of Index Future,
Bought 75,240 Lots of Index Calls,
Bought 1,49,930 Lots of Index Puts,
Sold 12,186 Lots of Stock Future,

Daily Derivative Report

09TH Nov 2023

Disclosures:

The following Disclosures are being made in compliance with the SEBI Research Analyst Regulations 2014 (herein after referred to as the Regulations).

- 1. Axis Securities Ltd. (ASL) is a SEBI Registered Research Analyst having registration no. INH000000297. ASL, the Research Entity (RE) as defined in the Regulations, is engaged in the business of providing Stock broking services, Depository participant services & distribution of various financial products. ASL is a subsidiary company of Axis Bank Ltd. Axis Bank Ltd. is a listed public company and one of India's largest private sector bank and has its various subsidiaries engaged in businesses of Asset management, NBFC, Merchant Banking, Trusteeship, Venture Capital, Stock Broking, the details in respect of which are available on www.axisbank.com.
- 2. ASL is registered with the Securities & Exchange Board of India (SEBI) for its stock broking & Depository participant business activities and with the Association of Mutual Funds of India (AMFI) for distribution of financial products and also registered with IRDA as a corporate agent for insurance business activity.
- 3. ASL has no material adverse disciplinary history as on the date of publication of this report.
- 4. I/We, authors (Research team) and the name/s subscribed to this report, hereby certify that all of the views expressed in this research report accurately reflect my/our views about the subject issuer(s) or securities. I/We (Research Analyst) also certify that no part of my/our compensation was, is, or will be directly or indirectly related to the specific recommendation(s) or view(s) in this report. I/we or my/our relative or ASL or its Associate does not have any financial interest in the subject company. Also I/we or my/our relative or ASL or its Associates may have beneficial ownership of 1% or more in the subject company at the end of the month immediately preceding the date of publication of the Research Report. Since associates of ASL are engaged in various financial service businesses, they might have financial interests or beneficial ownership in various companies including the subject company/companies mentioned in this report. I/we or my/our relative or ASL or its associate does not have any material conflict of interest. I/we have not served as director / officer,employee, etc. in the subject company in the last 12-month period.

Research Team

Sr. No	Name	Designation	E-mail		
1	1 Rajesh Palviya Technical & Derivative Analyst - (Head)		rajesh.palviya@axissecurities.in		
2	2 Rahil Vora Derivative Analyst		rahil.vora@axissecurities.in		
3	Hemang.Gor	Derivative Analyst	hemang.gor@axissecurities.in		

- 5. ASL or its Associates has not received any compensation from the subject company in the past twelve months. I/We or ASL or its Associate has not been engaged in market making activity for the subject company.
- 6. In the last 12-month period ending on the last day of the month immediately preceding the date of publication of this research report, ASL or any of its associates may have:
 - i. Received compensation for investment banking, merchant banking or stock broking services or for any other services from the subject company of this research report and / or;
 - ii. Managed or co-managed public offering of the securities from the subject company of this research report and / or;
 - iii. Received compensation for products or services other than investment banking, merchant banking or stock broking services from the subject company of this research report;

ASL or any of its associates have not received compensation or other benefits from the subject company of this research report or any other third-party in connection with this report.

Term& Conditions:

This report has been prepared by ASL and is meant for sole use by the recipient and not for circulation. The report and information contained herein is strictly confidential and may not be altered in any way, transmitted to, copied or distributed, in part or in whole, to any other person or to the media or reproduced in any form, without prior written consent of ASL. The report is based on the facts, figures and information that are considered true, correct, reliable and accurate. The intent of this report is not recommendatory in nature. The information is obtained from publicly available media or other sources believed to be reliable. Such information has not been independently verified and no guaranty, representation of warranty, express or implied, is made as to its accuracy, completeness or correctness. All such information and opinions are subject to change without notice. The report is prepared solely for informational purpose and does not constitute an offer document or solicitation of offer to buy or sell or subscribe for securities or other financial instruments for the clients. Though disseminated to all the customers simultaneously, not all customers may receive this report at the same time. ASL will not treat recipients as customers by virtue of their receiving this report.

Daily Derivative Report

09TH Nov 2023

Disclaimer:

Nothing in this report constitutes investment, legal, accounting and tax advice or a representation that any investment or strategy is suitable or appropriate to the recipient's specific circumstances. The securities and strategies discussed and opinions expressed, if any, in this report may not be suitable for all investors, who must make their own investment decisions, based on their own investment objectives, financial positions and needs of specific recipient.

This report may not be taken in substitution for the exercise of independent judgment by any recipient. Each recipient of this report should make such investigations as it deems necessary to arrive at an independent evaluation of an investment in the securities of companies referred to in this report (including the merits and risks involved), and should consult its own advisors to determine the merits and risks of such an investment. Certain transactions, including those involving futures, options and other derivatives as well as non-investment grade securities involve substantial risk and are not suitable for all investors. ASL, its directors, analysts or employees do not take any responsibility, financial or otherwise, of the losses or the damages sustained due to the investments made or any action taken on basis of this report, including but not restricted to, fluctuation in the prices of shares and bonds, changes in the currency rates, diminution in the NAVs, reduction in the dividend or income, etc. Past performance is not necessarily a guide to future performance. Investors are advise necessarily a guide to future performance. Investors are advised to see Risk Disclosure Document to understand the risks associated before investing in the securities markets. Actual results may differ materially from those set forth in projections. Forward-looking statements are not predictions and may be subject to change without notice.

ASL and its affiliated companies, their directors and employees may; (a) from time to time, have long or short position(s) in, and buy or sell the securities of the company(ies) mentioned herein or (b) be engaged in any other transaction involving such securities or earn brokerage or other compensation or act as a market maker in the financial instruments of the company(ies) discussed herein or act as an advisor or investment banker, lender/borrower to such company(ies) or may have any other potential conflict of interests with respect to any recommendation and other related information and opinions. Each of these entities functions as a separate, distinct and independent of each other. The recipient should take this into account before interpreting this document.

ASL and / or its affiliates do and seek to do business including investment banking with companies covered in its research reports. As a result, the recipients of this report should be aware that ASL may have a potential conflict of interest that may affect the objectivity of this report. Compensation of Research Analysts is not based on any specific merchant banking, investment banking or brokerage service transactions. ASL may have issued other reports that are inconsistent with and reach different conclusion from the information presented in this report.

Neither this report nor any copy of it may be taken or transmitted into the United State (to U.S. Persons), Canada, or Japan or distributed, directly or indirectly, in the United States or Canada or distributed or redistributed in Japan or to any resident thereof. If this report is inadvertently sent or has reached any individual in such country, especially, USA, the same may be ignored and brought to the attention of the sender. This report is not directed or intended for distribution to, or use by, any person or entity who is a citizen or resident of or located in any locality, state, country or other jurisdiction, where such distribution, publication, availability or use would be contrary to law, regulation or which would subject ASL to any registration or licensing requirement within such jurisdiction. The securities described herein may or may not be eligible for sale in all jurisdictions or to certain category of investors.

The Disclosures of Interest Statement incorporated in this document is provided solely to enhance the transparency and should not be treated as endorsement of the views expressed in the report. The Company reserves the right to make modifications and alternations to this document as may be required from time to time without any prior notice. The views expressed are those of the analyst(s) and the Company may or may not subscribe to all the views expressed therein.

Copyright in this document vests with Axis Securities Limited.

Axis Securities Limited, SEBI Single Reg. No.- NSE, BSE & MSEI – INZ000161633, ARN No. 64610, CDSL-IN-DP-CDSL-693-2013, SEBI-Research Analyst Reg. No. INH 000000297, SEBI Portfolio Manager Reg. No.- INP000000654, Main/Dealing off.- Axis Securities Ltd, Unit No.1001, 10th Floor, Level-6, Q2 Building, Aurum, Q Parc, Plot No. 4/1, TTC, Thane – Belapur Road, Ghansoli, Navi Mumbai. – 400 710., Regd. off.- Axis House,8th Floor, Wadia International Centre, PandurangBudhkar Marg, Worli, Mumbai – 400 025. Compliance Officer: Jatin Sanghani, Email: compliance.officer@axisdirect.in, Tel No: 022-49212706



